THE LINUX FOUNDATION





55% OF ATTENDEES IN TECHNICAL POSITIONS

1,636 TOTAL ORGANIZATIONS REPRESENTED

SEPTEMBER 19-21, 2023 • BILBAO, SPAIN

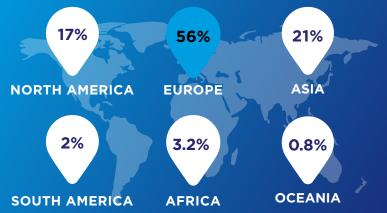
DEMOGRAPHIC DATA

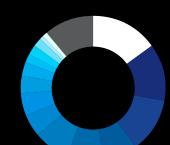
INNOVATION HAPPENS HERE



131 AVERAGE IN-PERSON BADGE SCANS318 HIGHEST IN-PERSON BADGE SCANS3,911 TOTAL IN-PERSON BADGE SCANS







TOP 3 JOB FUNCTIONS: DEVOPS/SRE/ SYSADMIN APPLICATION DEVELOPER ARCHITECT

Industry

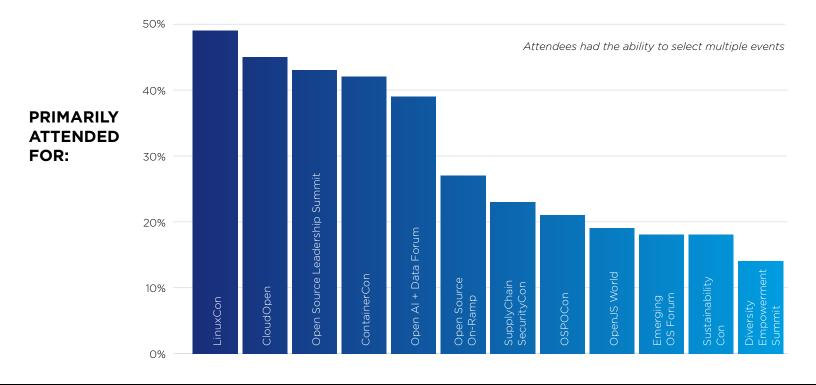
- Information Technology 62%
- Non Profit Organization 9%
- Professional Services 6%
- Telecommunications 6%
- Automotive 4%
- Financials 4%
- Industrials 3%
- Consumer Goods 2%
- Energy 2%
- Health Care 2%

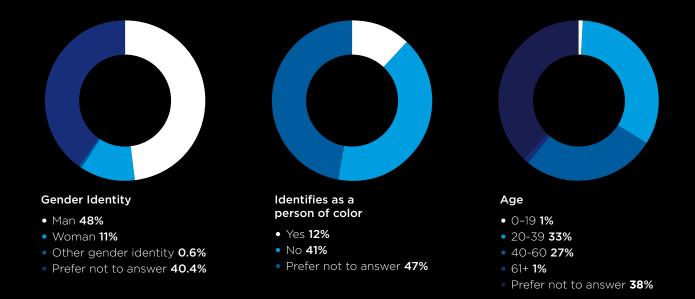
Job Level

- Individual Contributor 36%
- Manager 24%
- Director **11%**
- Academic 10%
- CXO / ED **7%**
- VP / SVP / GM **5%**
- Other 7%

Job Function

- DevOps/SRE/Sysadmin 15%
- Application Developer (Front-end/Back-end/Mobile/Full Stack) **13%**
- Architect 12%
- Executive Leader 8%
- Manager Technical Teams 8%
- Student 8%
- Systems/Embedded Developer 5%
- Manager Other 5%
- Manager OSPO **4%**
- Marketing 3%
 - Product/Biz Dev 2%
 - Kernel/Operating Systems
 Developer 2%
 - Media / Analyst 2%
 - Legal / Compliance 1%
 - Professor / Academic 1%
 - Other **11%**







MOST REPRESENTED COUNTRIES USA, INDIA, SPAIN

185 CONFERENCE TALKS

GENDER MINORITY SPEAKERS: 15%