THE LINUX FOUNDATION

S OPEN SOURCE SUMMIT

DECEMBER 5-6, 2023 • TOKYO, JAPAN

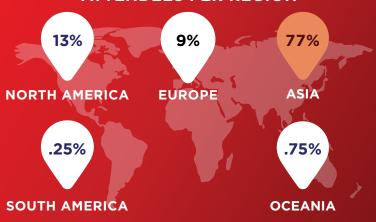
DEMOGRAPHIC DATA

INNOVATION HAPPENS HERE

19 SPONSORS

65 AVERAGE IN-PERSON BADGE SCANS
219 HIGHEST IN-PERSON BADGE SCANS
921 TOTAL IN-PERSON BADGE SCANS

ATTENDEES PER REGION

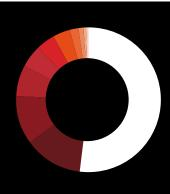


786 IN-PERSON ATTENDEES

51% OF ATTENDEES IN TECHNICAL POSITIONS

330

TOTAL ORGANIZATIONS REPRESENTED



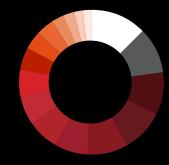
Industry

- Information Technology 52%
- Non Profit Organization 13%
- Automotive 11%
- Industrials 7%
- Telecommunications 5%
- Professional Services 4%
- Financials 4%
- Consumer Goods 2%
- Materials 1%
- Energy **0.5%**
- Health Care **0.5%**



Job Level

- Individual Contributor 27%
- Other 23%
- Manger 19%
- Director 10%
- Academic **9**%
- CXO / ED **6%**
- VP / SVP / GM **6%**



TOP 3 JOB

FUNCTIONS:

SYSTEMS/EMBED-

DED DEVELOPER

APPLICATION

DEVELOPER

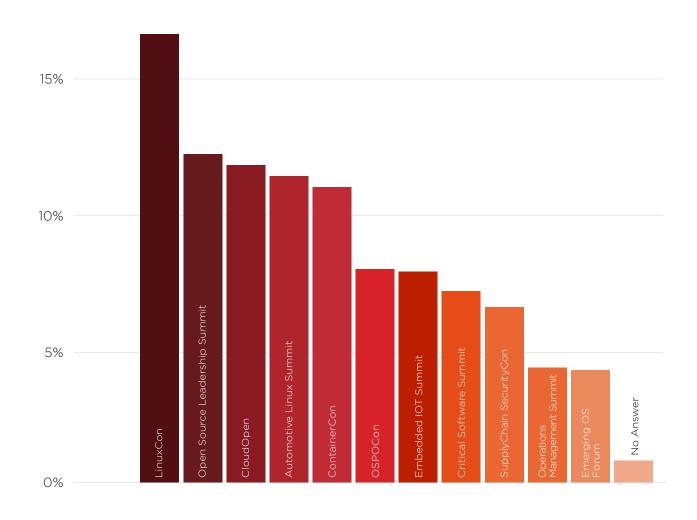
ARCHITECT

Job Function

- Systems/Embedded Developer 14%
- Other 10%
- Application Developer (Front-end/Back-end/Mobile/Full Stack) **9%**
- Architect 9%
- Executive Leader 9%
- Manager Technical Teams 7%
- Student 7%
- Kernel/Operating Systems Developer 6%
- DevOps/SRE/Sysadmin 6%
- Marketing 5%
- Manager Other 4%
- Manager OSPO 4%
- Product/Biz Dev **3%**
- Professor / Academic 3%
- Media / Analyst **2%**
- Legal / Compliance 2%

PRIMARILY ATTENDED FOR:







MOST REPRESENTED COUNTRIES: JAPAN, USA, REPUBLIC OF KOREA

99 CONFERENCE TALKS

GENDER MINORITY SPEAKERS: 22%